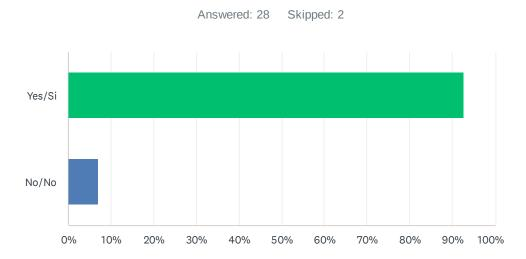
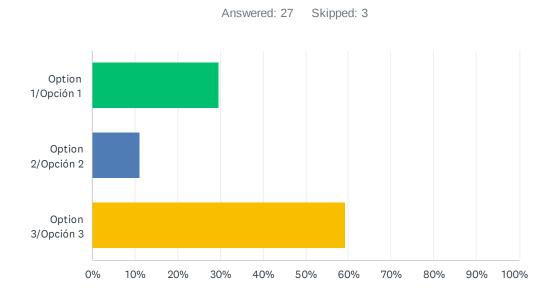
Q1 Would you or your family use fitness equipment installed at this park?/Usted o su familia utilizarian e, equipo de gimnasio que serian inatalados en este parque?



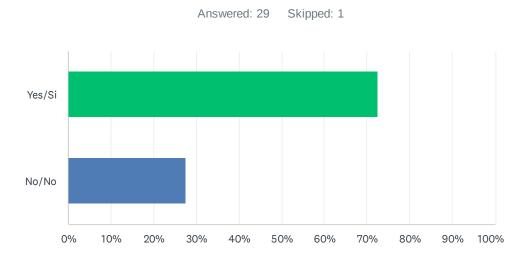
ANSWER CHOICES	RESPONSES	
Yes/Si	92.86%	26
No/No	7.14%	2
TOTAL		28

Q2 Which type of fitness equipment would you like to see in this park? (see examples below, click the image of the equipment you prefer)/Que tipo de equipo de gimnasio te gustaria ver en este parque? (a continuacion ver ejemplos, presione en la imagendel equipo que prefiera)



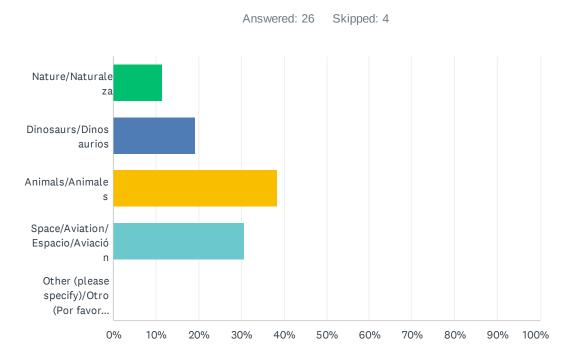
ANSWER CHOICES	RESPONSES	
Option 1/Opción 1	29.63%	8
Option 2/Opción 2	11.11%	3
Option 3/Opción 3	59.26%	16
TOTAL		27

Q3 Would you or your family use a children's playground installed at this park?/¿Usted o su familia utilizarían un área de juegos infantiles instalada en este parque?



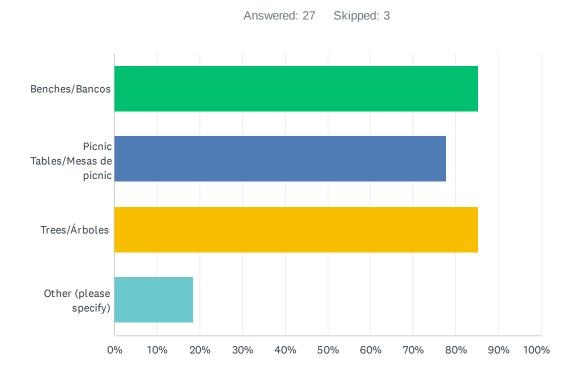
ANSWER CHOICES	RESPONSES	
Yes/Si	72.41%	21
No/No	27.59%	8
TOTAL		29

Q4 Which of the following playground theme options would you like to see at the park?/¿Cuál de las siguientes opciones de temática de juegos te gustaría ver en el parque?



ANSWER CHOICES	RESPONSES	
Nature/Naturaleza	11.54%	3
Dinosaurs/Dinosaurios	19.23%	5
Animals/Animales	38.46%	10
Space/Aviation/Espacio/Aviación	30.77%	8
Other (please specify)/Otro (Por favor especifique)	0.00%	0
TOTAL		26

Q5 What other amenities would you like to see installed at this park? (Check all that apply)/¿Qué otras comodidades le gustaría ver instaladas en este parque? (Marque todas las que correspondan)

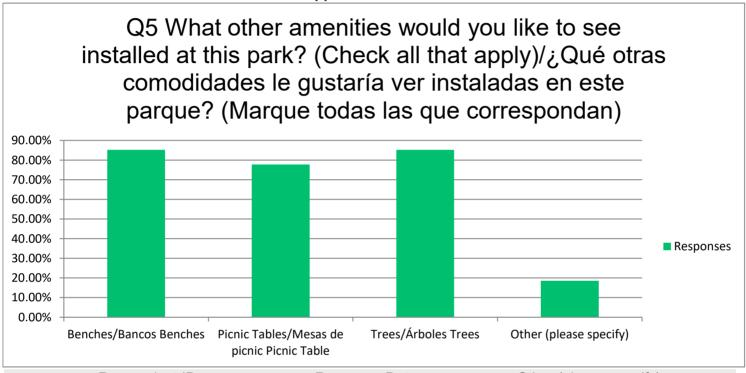


ANSWER CHOICES	RESPONSES	
Benches/Bancos	85.19%	23
Picnic Tables/Mesas de picnic	77.78%	21
Trees/Árboles	85.19%	23
Other (please specify)	18.52%	5
Total Respondents: 27		

24th Street Bypass Park Fitness Equipment and Playground Survey

Q5 What other amenities would you like to see installed at this park? (Check all that apply)/¿Qué otras comodidades le gustaría ver instaladas en este parque? (Marque todas las que correspondan)

	,	
Answer Choices	Response	es
Benches/Bancos Benches	85.19%	23
Picnic Tables/Mesas de picnic Picnic Table	77.78%	21
Trees/Arboles Trees	85.19%	23
Other (please specify)	18.52%	5
	Answered	27
	Skipped	3



Respondent ID	Response Date	Other (please specify)
114794153984	Feb 11 2025 10:04 A	AM Accessibility is very important. Make sure to have ramps and accessible equipment. Tables should have section for wheel chairs. Sacramento has been designated as Age Friendly follow those guidelines.
114794133335	Feb 11 2025 09:41 A	AM Chess/checkers board inlaid into picnic
114787650600	Feb 01 2025 01:09 F	PM Gazebo with barbecues.
114784777205	Jan 28 2025 11:41 A	M Drinking water and a bathroom like they
		have at Ceasar Chevas park downtown.
114782753163	Jan 24 2025 09:12 P	PM Canopy over all benches and playground

Q6 Please provide any additional items you would like to see added to the park in the future./Proporcione cualquier articulo adicional que en el future le gustaria agregar al parque.

Answered: 9 Skipped: 21

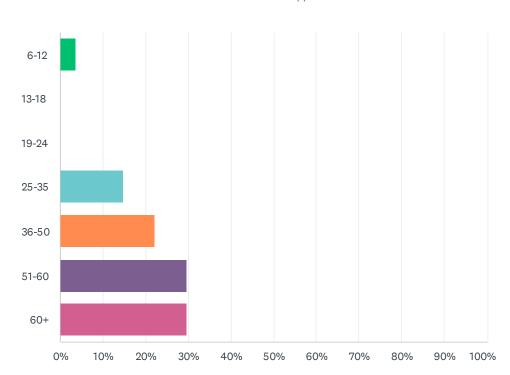
#	RESPONSES	DATE
1	Dog park, pond, walking trail, tennis courts	2/11/2025 10:04 AM
2	Dog park	2/11/2025 9:41 AM
3	Lighting	2/10/2025 8:19 AM
4	Park for younger children or pets	2/7/2025 9:41 PM
5	soccer goals; walking track	2/7/2025 7:22 PM
6	Water park	2/6/2025 9:35 PM
7	BBQ available	1/31/2025 8:43 AM
8	Dog poop bag station, bigger slides for the kids, more shade for the summer season	1/29/2025 1:47 PM
9	Phone charging station	1/28/2025 11:41 AM

Q7 What is your residential zip code?/¿Cuál es su código postal residencial?

Answered: 26 Skipped: 4

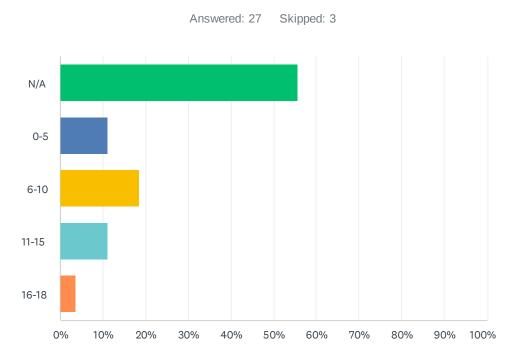
Q8 What is your age?/¿Cuántos años tiene?





ANSWER CHOICES	RESPONSES	
6-12	3.70%	1
13-18	0.00%	0
19-24	0.00%	0
25-35	14.81%	4
36-50	22.22%	6
51-60	29.63%	8
60+	29.63%	8
TOTAL		27

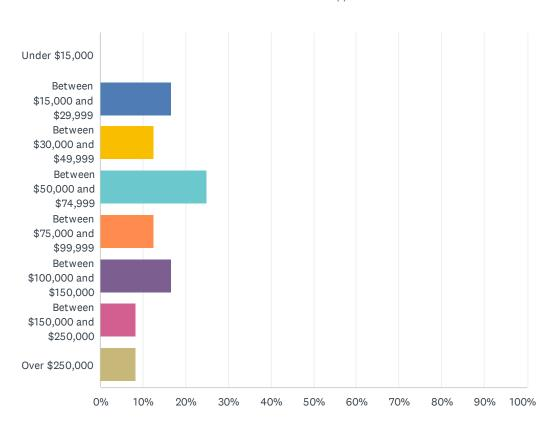
Q9 If there are any children in your household what age group best represents them?/Si hay niños en su hogar, ¿qué grupo de edad los representa mejor?



ANSWER CHOICES	RESPONSES	
N/A	55.56%	15
0-5	11.11%	3
6-10	18.52%	5
11-15	11.11%	3
16-18	3.70%	1
TOTAL		27

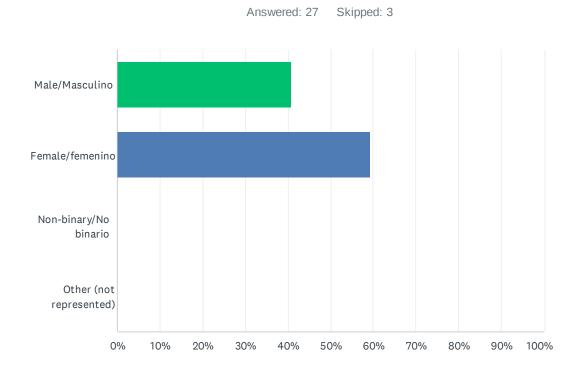
Q10 What is your household income?/¿Cuál es el ingreso de su hogar?





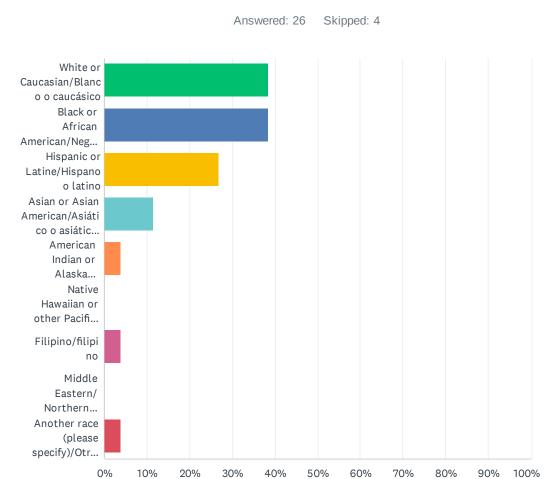
ANSWER CHOICES	RESPONSES	
Under \$15,000	0.00%	0
Between \$15,000 and \$29,999	16.67%	4
Between \$30,000 and \$49,999	12.50%	3
Between \$50,000 and \$74,999	25.00%	6
Between \$75,000 and \$99,999	12.50%	3
Between \$100,000 and \$150,000	16.67%	4
Between \$150,000 and \$250,000	8.33%	2
Over \$250,000	8.33%	2
TOTAL		24

Q11 What gender best describes you?/¿Qué género te describe mejor?



ANSWER CHOICES	RESPONSES	
Male/Masculino	40.74%	11
Female/femenino	59.26%	16
Non-binary/No binario	0.00%	0
Other (not represented)	0.00%	0
TOTAL		27

Q12 Please select which ethnicity(ies) that describe you best. (You may select multiple)/Selecione la(s) etnicidad que lo describen major (puede seleccionar varias)



ANSWER CHOICES	RESPONSES	
White or Caucasian/Blanco o caucásico	38.46%	10
Black or African American/Negro o afroamericano	38.46%	10
Hispanic or Latine/Hispano o latino	26.92%	7
Asian or Asian American/Asiático o asiático americano	11.54%	3
American Indian or Alaska Native/Indio americano o nativo de Alaska	3.85%	1
Native Hawaiian or other Pacific Islander/Nativo de Hawái u otra isla del Pacífico	0.00%	0
Filipino/filipino	3.85%	1
Middle Eastern/ Northern African : Medio Oriente / Africa del Norte	0.00%	0
Another race (please specify)/Otra raza (por favor especificar)	3.85%	1
Total Respondents: 26		