
Green Efforts Audit Response from City Manager's Office (CMO)


December 8, 2020

Jennifer Venema

Interim Climate Action Lead









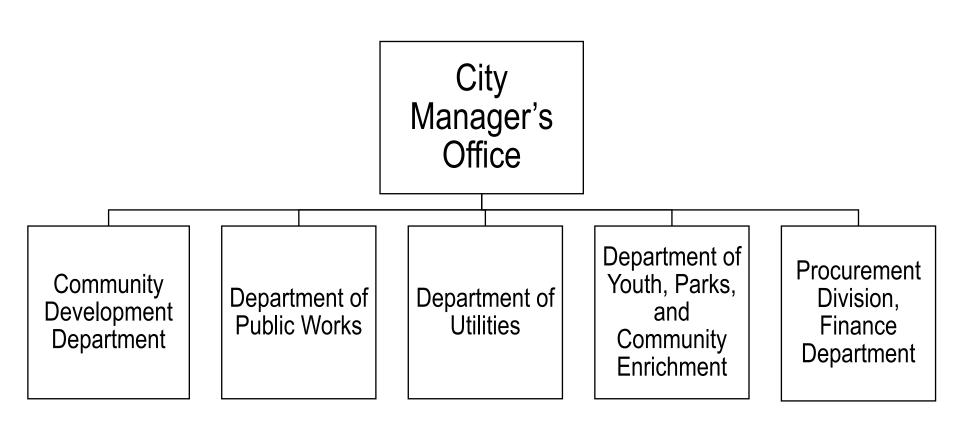
Climate Action Plan for Internal Operations



2016 Update

Plans and precedents

Key Departments



Accomplishments

2020 Vanguard Gold Award Beacon Program of the Institute of Local Government

2020 National Mayor's Challenge for Water Conservation The Wyland Foundation

2020 EPA WaterSense Partner of the Year Award

Top 2019 Green Fleet in North America Tie with Port Authority of New York and New Jersey, 100 Best Fleets

2019 Inaugural ZEV-e Award The State of California Governor's Office of Business and Economic Development (GO-Biz)







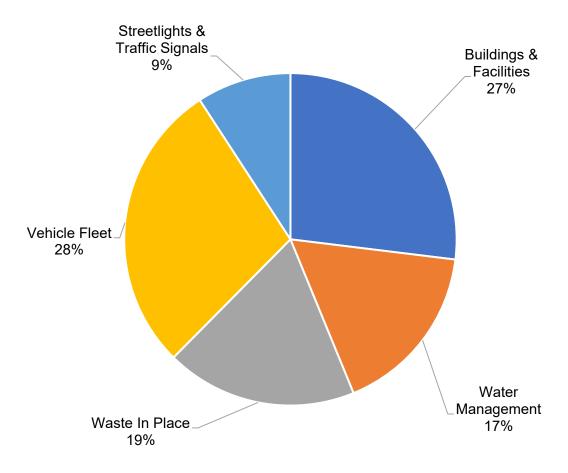


Accomplishments

28% reduction in municipal greenhouse gas (GHG) emissions since 2005

Exceeds 2020 goal of a 22% reduction

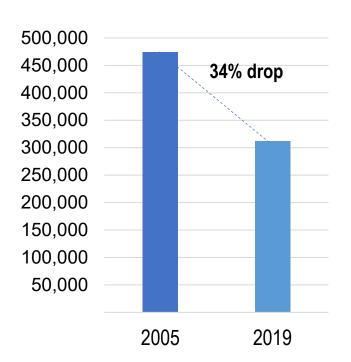
2016 Municipal GHG Emissions



56,463 metric tons of carbon dioxide equivalent (MTCO₂e)

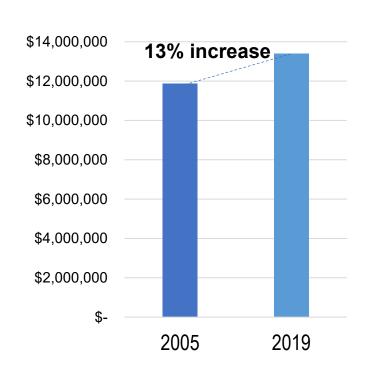
Municipal energy use and cost 2005-2019

Energy Use (MMBtu)



2019: 314,861 MMBtu

Energy Costs



2019: \$13,386,360

Thank you

Jennifer Venema
Interim Climate Action Lead
916-808-1859
<u>ivenema@cityofsacramento.org</u>
<u>cityofsacramento.org/climateaction</u>