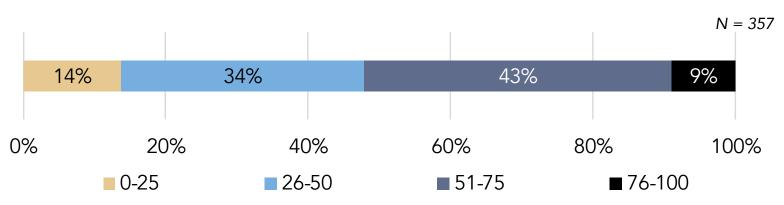


PARTICIPATORY BUDGETING PILOT IDEA COLLECTION PARTICIPANT DEMOGRAPHICS

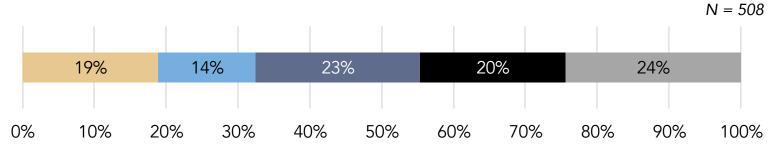
TOTAL PARTICIPANTS: 508

AGE

MEDIAN AGE: 52

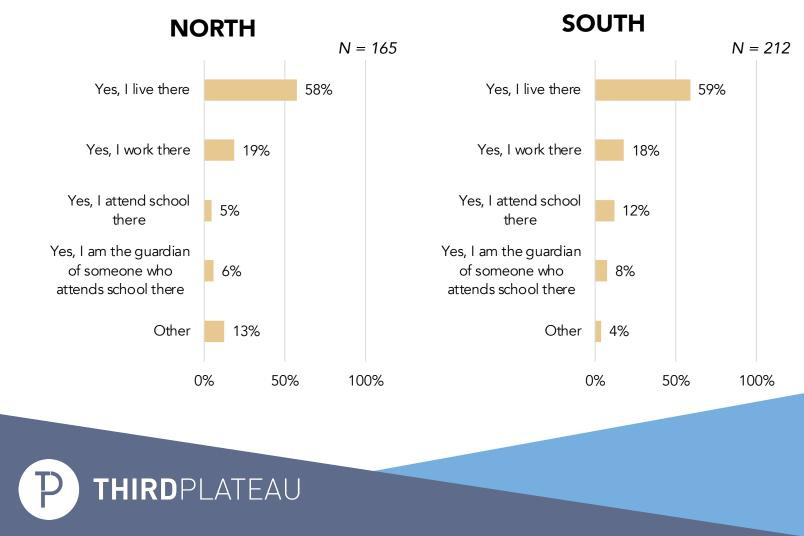


GEOGRAPHIC AREA



- Connected to both the North and South areas
- Connected to only the South area
- Connected to only the North area
- Connected to neither the North nor South areas

- No repsonse
 - HOW PARTICIPANTS ARE CONNECTED TO THE...

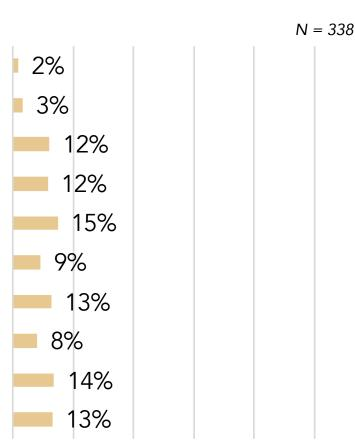




PARTICIPATORY BUDGETING PILOT IDEA COLLECTION PARTICIPANT DEMOGRAPHICS

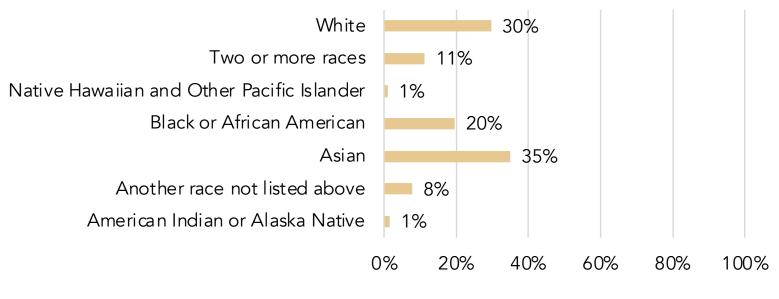
HOUSEHOLD INCOME

\$200,000 or more \$150,000 to \$199,999 \$100,000 to \$149,999 \$75,000 to \$99,999 \$50,000 to \$74,999 \$35,000 to \$49,999 \$25,000 to \$34,999 \$15,000 to \$24,999 \$10,000 to \$14,999 Less than \$10,000



0% 20% 40% 60% 80% 100%

RACE AND ETHNICITY



N = 359

N = 356



Yes (e.g., Mexican, Mexican American, Chicano, Puerto Rican, Cuban, other Hispanic, Latino, or Spanish origin)

